Farmstead equipment barn cleaner, silo unloader, bunk feeder, auger

Adult responsibilities

ADULTS NEED TO MAKE SURE:

- Ventilation system is working before child enters a closed building
- All safety features are in place
- Work area has no hazards
- Child has been fitted for a respirator and shown how to use it
- Long hair is tied up

Can your child do this job?

ABILITY

Can the child reach and operate all controls from a balanced, standing position?

\Box Yes.



Can the child understand and repeat from memory a 5-step process?

 \Box Yes.

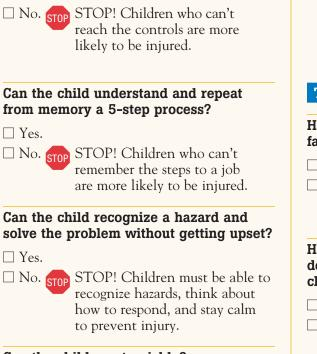


Main

Hazards

Dust, mold and organic particles can cause breathing problems






Can the child react quickly?



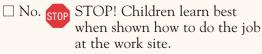
Does the child usually go with his or her



TRAINING

Has an adult demonstrated operating farmstead equipment on site?

 \Box Yes.



Has the child shown he or she can do the job safely 4 to 5 times under close supervision?

\Box Yes.

□ No. 1 CAUTION! An adult must watch constantly until the child shows he or she can do the job.

SUPERVISION

Can an adult supervise as recommended? □ Yes.

Remember



Respirator as needed



Non-skid shoes

Contact with machine parts can cause electric shock



Moving parts can entangle fingers, hands, hair and clothing

"gut" feeling without thinking too much about what could happen next?

□ Yes. STOP! Children who act on impulse are more likely to be injured.

🗆 No.

□ No. STOP! The right level of supervision is key to preventing injuries.



Supervision

What's the right amount? Here are suggestionsbut remember, it depends on the child.

Age 12-13: WATCH constantly.

Age 14-15: WATCH nearly constantly at first. When the child shows he or she can do the job, **CHECK** every few minutes.

Age 16+: **CHECK** every few minutes at first. When the child shows he or she can do the job, **LEAVE** the child to do the job.

G7